Lake Ontario Fishing On Your Catalina Sailboat

Diane Segger s/v Soulstice



Agenda

- Fish Stories
- Fishing Trivia
- Licensing
- Essential Equipment
- Techniques
 - Trolling
 - Landing the fish
 - Filleting
- Ontario Gamefish and Lure Guide
- What to do if you can't catch a fish

Fishing Credentials

- Fellow sailors often seem surprised when we tell them that we regularly catch fish on Soulstice, our Catalina 400, and BBQ and eat them onboard the same day
- Graham and I also enjoy the occasional fishing adventure when away for Soulstice

Diane with brothers in the 50s





2012 Trout in Lake Ontario





Walleye in Northern Ontario and Manitoba





Fishing from our Kayaks in Burnt Store Marina, Punta Gorda, FL (this is a Crevalle Jack)



The Ones We Dream Of



King Tarpon at Cabbage Key, Florida



Maui Sport fishing

Fishing Trivia

- More Canadians fish than play golf and hockey combined
- In 2010, anglers caught approximately 193 million fish and released 63 million
- Port Credit has 40 fishing charter boats
- Canada and the US stock Lake Ontario with over 1,000,000 Chinook Salmon each year

Source – Canadian Sportfishing Association

Oswego 48 inch Chinook (King) Salmon - we did <u>not</u> catch these, and we surely would not eat them!



Purchase A Fishing Licence (also known as an Outdoors Card)



Obtaining a Licence

- Go to a Service Ontario office or one of the 1,600 authorized issuers
- We get our license and fishing gear from Bill at Shortwave, 110 Lakeshore Rd., East (lower level) in Port Credit
- Wal-Mart also issues licenses
- Your Ontario options are a Conservation or Sport Fishing licence
- Remember that if you are on the south Shore a New York licence will be required

Sport vs. Conservation Licence

MOST PEOPLE NEED ONE OF THE FOLLOWING RECREATIONAL LICENCE TAGS TO FISH IN ONTARIO

Sport Fishing Licence Tag: For anglers who want full catch and possession fishing privileges. In this summary, S - refers to limits under a Sport Fishing Licence (e.g. S - 4 = catch and possession limit of 4).

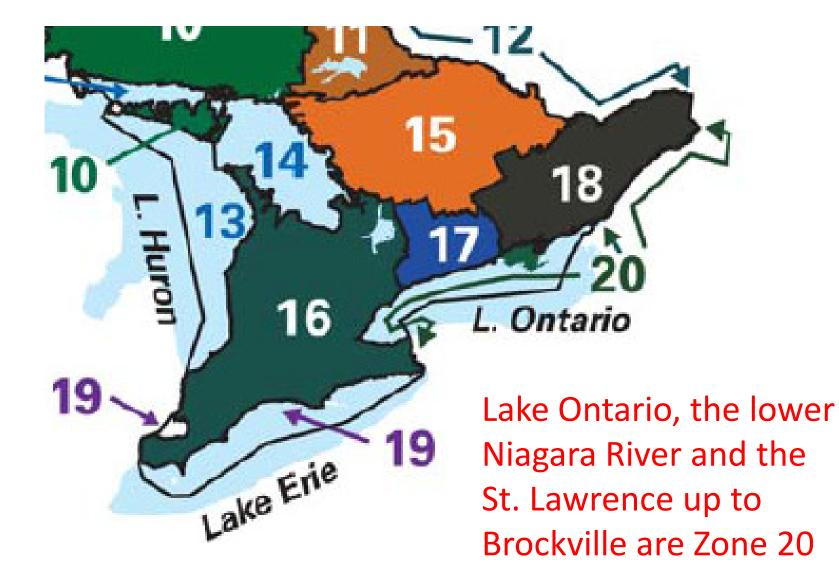
Conservation Fishing Licence Tag: A reduced catch and possession limit licence tag that is ideal for anglers who want to live-release the majority of fish caught. Under this licence tag, anglers must immediately release muskellunge, Atlantic salmon and aurora trout. In this summary, C - refers to limits under a Conservation Fishing Licence (e.g. C - 2 = catch and possession limit of 2).

Refer to the Zone tables and the exceptions for catch and possession limits.

Licence Costs

122	SPORT FISHING LICENCE - 3 YEAR	\$84.99
124	SPORT FISHING LICENCE - 1 YEAR	\$28.33
125	CONSERVATION FISHING LICENCE - 3 YEAR	\$48.54
127	CONSERVATION FISHING LICENCE - 1 YEAR	\$16.18

Southern Ontario Fishing Zones



Zone 20 Limits

ZONE 20 SEASONS AND LIMITS						
SPECIES	OPEN SEASONS	LIMITS	SPECIES	OPEN SEASONS	LIMITS	
Sauger or any & t	Jan. 1 to Mar.1 & the 1st Sat. in Mayto Dec.31	S - 4; not more than 1 greater than 63 cm (24.8 in.) C - 2; not more than 1 greater than 63 cm (24.8 in.)	Brown Trout*	Open all year	S - 5 C - 2	
	Way to Dec. 51		Rainbow Trout*	ainbow Trout* Open all year	S-2 C-1	
Largemouth & Smallmouth Bass or any combination	3rd Sat. in June to Dec. 15	S - 6 C - 2	Lake Trout*	Jan. 1 to Sept. 30 & Dec. 1 to Dec. 31	S - 3 C - 1	
Northern Pike	Jan. 1 to Mar. 31 & 1st Sat. in May to Dec. 31	S - 6 C - 2	Pacific Salmon*	Open all year	S - 5 C - 2	
Muskellunge	3rd Sat. in June to Dec. 15	S -1; must be greater than 137cm (54 in.) C - 0	Atlantic Salmon*	Open all year	S - 1; must be greater than 63 cm (24.8 in.) C - 0	
Yellow Perch	Open all year	S - 50 C - 25	Lake Whitefish	Open all year	S - 12 C - 6	
Crappie	Open all year	S - 30 C - 10	Lake Sturgeon	Closed all year		
Sunfish	Open all year	S - 100 C - 50	Channel Catfish	Open all year	S - 12 C - 6	

+

The following species are not present in this Zone and are closed all year: Brook Trout and Splake. American Eel is a specially protected fish species and may not be caught or possessed under a recreational fishing licence. *Aggregate limits apply to these species. See page 7 for full details.

Our Equipment

- Rod Shimano TDR Trolling Rod
- Reel Okuma Convector Reel
- Dipsy Diver Luhr Jensen
- Lures Variety of Spoons
- Net or Gaff We use a rubber 18 inch diameter net with an expandable 6 foot pole


Trout in Net



Trolling Techniques

- We insert the 8 foot fishing rod in the flag pole holder, but special purpose rod mounts are also available to attach to the aft rail. We sit on the eagle seat.
- We troll at between 2 and 3 knots

 this does drive Graham a little
 crazy and sometimes requires
 innovative sail trims in a heavy
 blow see next page



Trolling Sail Trim in 20 knots of wind



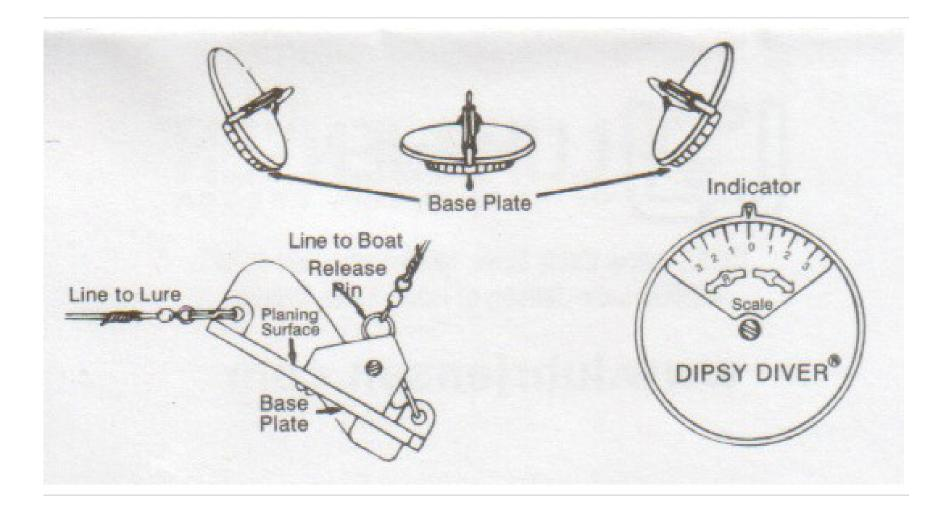
Trolling Depth

- Different fish like different water temperatures
- Depending on the season and time of year the ideal temperature could be at different depths
- Talk to the fishermen in port to gain intelligence about where they are (usually 45 to 60 feet near a ledge)
- We use the Luhr Jensen Dipsy Diver to get the lure down to the appropriate depth

The Luhr Jensen Dipsy Diver



Adjusting the Dipsy Diver





Lures

- Colour seems to be important to Trout and experimentation is required
- No live bait is required for Trout or Salmon as Spoons work well
- See chart later for types of lures


Landing Your Fish


- Gaff vs. Net easiest from swim platform if dinghy is not in the way, otherwise at side gate
- Towel, mallet, glove and pliers fish are slippery, can be messy, must be dispatched quickly and the hook removed
- Filleting knife work on your technique
- Freezer baggies we typically keep 4 pound Trout such as the 22 inch beauty on the next page, enough for several meals

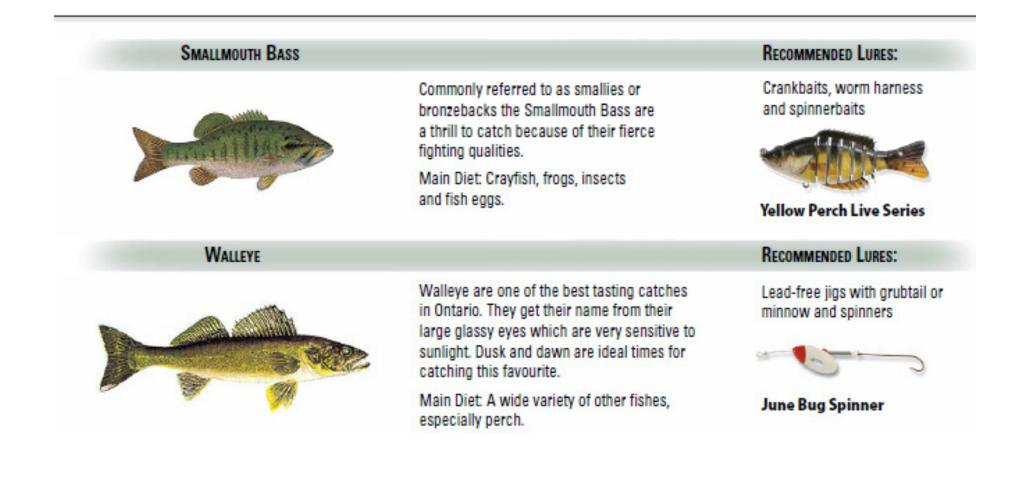
July 18, 2013 Off Mimico

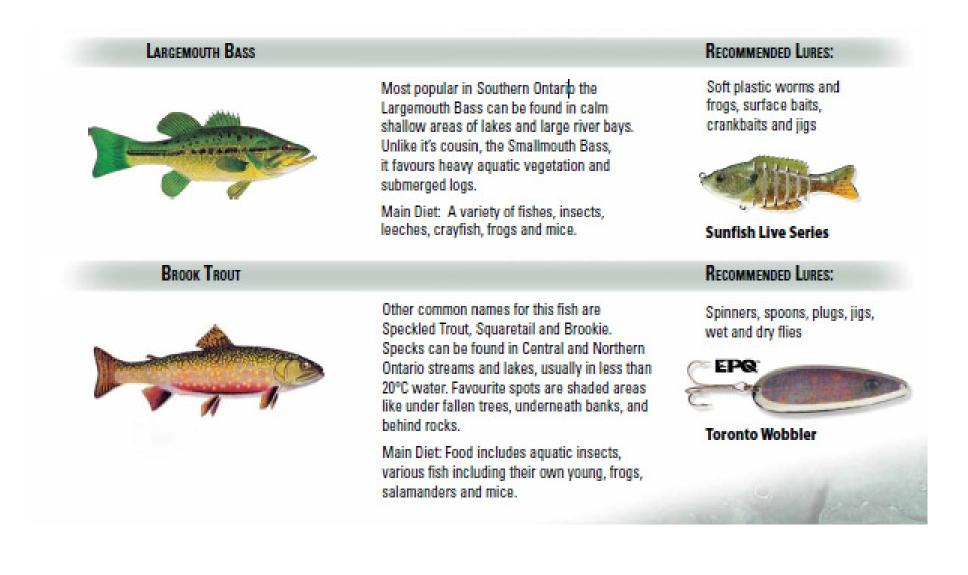



Filleting on the Swim Platform











If You Can't Catch One – Make One!

Diane's Palm Frond Carved and Painted Tropical Fish (more on her website at www.seggerstudio.com)

